Michael Inskeep Elementary School

2023-2024 SCHOOL PERFORMANCE PLAN



Student Success Goal

Students will increase their Tier I application of knowledge in reading and math. By the next state assessment, reduce the number of non-proficient students in reading and math by 10%. In English Language Arts (ELA), reduce the number of non-proficient students by 15%, and in Math, reduce the number of non-proficient students by 16%.

To support students to achieve this goal, we will:

- 1. Students will participate in i-Ready diagnostic assessments three times/year, and we expect to see an increase in the number of students making growth each time.
- 2. The i-Ready assessment will allow teachers to inform teaching and learning through deep insights into students' strengths and areas for targeted instruction and provides a full picture of student growth, with measures to help put students on a path toward grade-level proficiency.
- 3. Students will participate in Oral Reading Fluency (ORF), Primary Spelling Inventory (PSI) / Qualitative Spelling Inventory (QSI), and Sight Words 3x/year and tracked on our internal data sheets.

Student, Staff, and Family Partnerships Goal:

Evaluate our Positive Behavioral Interventions and Supports (PBIS) system for alignment with students, staff, and families being connected on behavior expectations across the campus. 100% of students and staff will regularly participate in Restorative Practices (RP) by implementing community circles.

To support students and families to achieve this goal, we will:

 PBIS Committee will review and adjust the behavior matrix once a quarter based on minor and major data from Business Intelligence Gateway (BIG). PBIS will also survey grade levels to determine how often circles happen and have training on how to restore at the door.

Resources for Parents and Families

Quick Tips for Parents and Families

Get involved! Contact Mrs. Tonia Spann for information about volunteering with our school.

Stay connected! Let the front office know if your phone number, email, or home address has changed.

Know your child's teachers! We are here to support your child's learning journey.

Resource Links

Infinite Campus Parent Portal

See your child's grades, assignments, attendance information and important updates

www.washoeschools.net/ICparent

Family Resource Centers

Basic needs assistance, resource referrals, and help with accessing services like SNAP

www.washoeschools.net/FRC

Care Solace

Free and confidential help to access mental health care providers in your community

www.washoeschools.net/Care

Inskeep Elementary

2022-2023



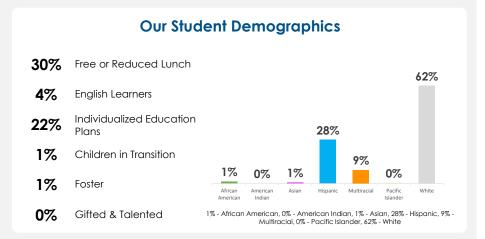
OUR WCSD PROMISE

We will know every student by NAME, STRENGTH AND NEED so they graduate prepared for the future they choose and we will deliver on this promise in partnership with our FAMILIES and COMMUNITY.



Total Enrollment

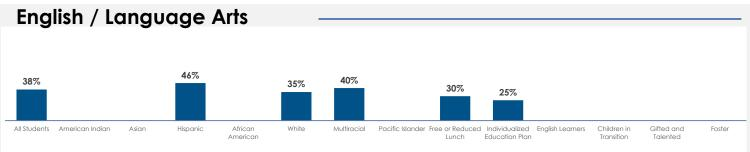
481



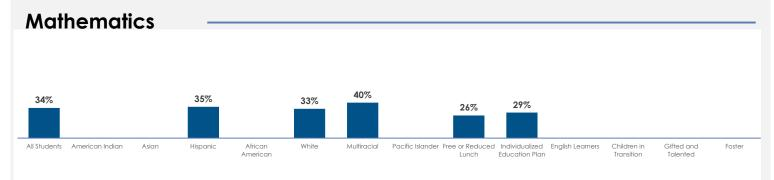


Smarter Balanced Assessment Percent Achieving 'At or Above' Standard





English / Language Arts: Percentage achieving "At or Above" standard (2022-2023): 38% - All Students, * - American Indian, * - Asian, 46% - Hispanic, * - African American, 35% - White, 40% - Multiracial, * - Pacific Islander, 30% - Free or Reduced Lunch, 25% - Individualized Education Plan, * - English Learners, * - Children in Transition, * - Gifted and Talented, * - Foster



Mathematics: Percentage achieving "At or Above" standard (2022-2023): 34% - All Students, * - American Indian, * - Asian, 35% - Hispanic, * - African American, 33% - White, 40% - Multiracial, * - Pacific Islander, 26% - Free or Reduced Lunch, 29% - Individualized Education Plan, * - English Learners, * - Children in Transition, * - Gifted and Talented, * - Foster



15%

Percentage of students achieving 'At or Above' Standard



13%

Percentage of students missing 10% or more of school days

Scan to see more data!



^{*} Data are intentionally left blank when the student population that makes up the data point are less than 10 (N < 10).